

Fiscal Year 2023 Budget Initial Budget Presentation





Town of Hanover Budget Timeline

<u>Date</u>	<u>Event</u>
December 10	Department Heads Submit Budgets to Finance Director
January 3	Initial Budget Presentation
January 3 – January 31	Selectboard Review
February 1	Town Manager Submits Budget
February - April	Advisory Committee Review
May 2	Town Meeting
July 1	FY2022 Budget Becomes Effective



Town of Hanover Budget Goals & Objectives

Simplicity

 Highlight Policy Decisions for Policy Makers

Focus on the Impact to Property Tax
 Payer



Town of Hanover Budget 'Levers'

(Decisions for Elected Policy Makers)

Service Level

Property Taxes

Free Cash





Town of Hanover Budget 'Levers'

(Decisions for Elected Policy Makers)

<u>"Lever"</u>	FY19 (actual)	FY20 (actual)	FY21 (actual)	FY22 (actual)	FY23 (Est.)
Service Level (total expenditures)	\$61,634,049	\$64,070,160	\$65,005,712	\$66,227,630	\$68,615,487
New Growth	\$684,000	\$525,000	\$510,000	\$600,000	\$500,000
Increase to Tax Levy	\$990,000	\$580,000	\$750,000	\$1,000,000	\$0
Total Increase Tax Revenue	<u>\$1,574,000</u>	<u>\$1,005,000</u>	<u>\$1,260,000</u>	<u>\$1,600,000</u>	<u>\$500,000</u>
Free Cash Applied	\$680,000	\$750,000	\$1,548,000	\$1,000,000	\$0
Fees/Other Revenues	\$3,600,000	\$3,900,000	\$4,200,000	\$4,800,000	\$4,696,000



Budget "Gap"

<u>"Lever"</u>	<u>FY23</u>
Service Level (total expenditures)	\$68,615,487
New Growth	\$500,000
Increase to Tax Levy	\$0
Total Increase Tax Revenue	<u>\$500,000</u>
Free Cash Applied	\$0
Fees/Other Revenues	\$4,696,000
"Gap"	\$3,200,000



Budget "Gap"/Tax Levy

<u>Tax Levy</u>	<u>FY23 (Gap)</u>	Impact to Average Homeowner
No Increase to Tax Levy	\$3,200,000	\$0
Apply "Excess" Levy (Unused for FY22)	\$2,313,432	\$186
Increase Levy by 2.5%	\$2,096,813	\$231
Apply "Excess" Levy + Increase Levy by 2.5%	\$1,159,985	\$417



Budget "Gap"/Free Cash

<u>Fiscal Year</u>	Certified Free Cash	Applied to Operating Budget	<u>Total Used</u>	Remaining
2012	\$2,394,387	\$1,447,366	\$2,394,387	\$0
2013	\$2,204,388	\$840,682	\$2,067,238	\$137,149
2014	\$3,049,716	\$460,166	\$1,924,421	\$1,125,294
2015	\$2,074,285	\$250,000	\$1,526,923	\$547,361
2016	\$2,784,497	\$0	\$2,141,750	\$642,747
2017	\$1,734,005	\$0	\$1,270,962	\$463,043
2018	\$2,543,589	\$500,000	\$1,938,335	\$605,254
2019	\$3,219,470	\$680,000	\$2,118,679	\$1,100,791
2020	\$3,010,477	\$750,000	\$1,583,021	\$1,427,456
2021	\$4,293,469	\$1,548,000	\$1,827,000	\$2,466,469
2022	\$3,933,629	\$1,000,000	\$2,240,600*	\$1,693,029
2023	\$4,000,000	????	????	????



Budget "Gap"/Free Cash

FY2023 Capital Project	<u>Amount</u>
Police Cruisers	\$120,000
DPW Dump Truck	\$220,000
DPW F-250	\$45,000
DPW F-450	\$70,000
Transfer Station Wheel Loader	\$50,000
Transfer Station Trash Trailer	\$70,000
RT 139/Town Center Roadway Improvements	\$250,000
School Department Upgrades	\$53,000
IT Capital	\$137,000
5-Year Revaluation	\$75,000
SPED Reserve	\$500,000
Total	<u>\$2,090,000</u>



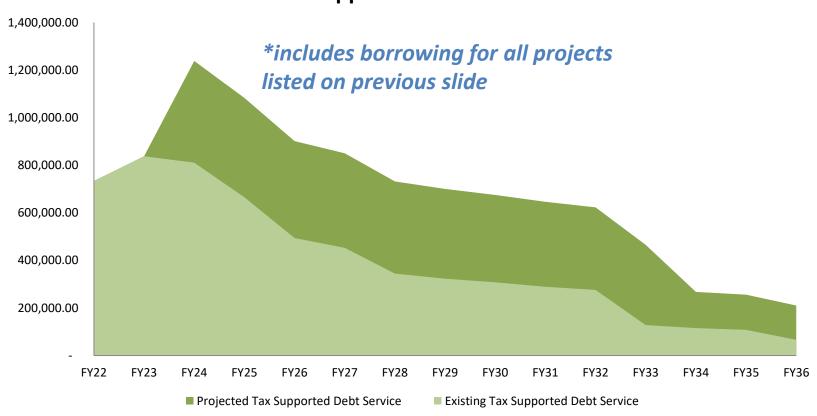
Budget "Gap"/Possible Debt

FY2023 Capital Project	<u>Amount</u>	(future) Annual Debt Payment
HS Emergency Generator	\$600,000	\$41,000
High School Turf Field	\$1,750,000	\$208,500
Transfer Station Main Compactor	\$500,000	\$60,000
Middle & Cedar School Parking Lots	\$1,000,000	\$68,500
Roadway Improvements Walnut Hill	\$150,000	\$10,250
Broadway and Elm Street Improvements	\$500,000	\$34,250
Total	<u>\$4,500,000</u>	<u>\$422,500</u>



Tax Supported Debt

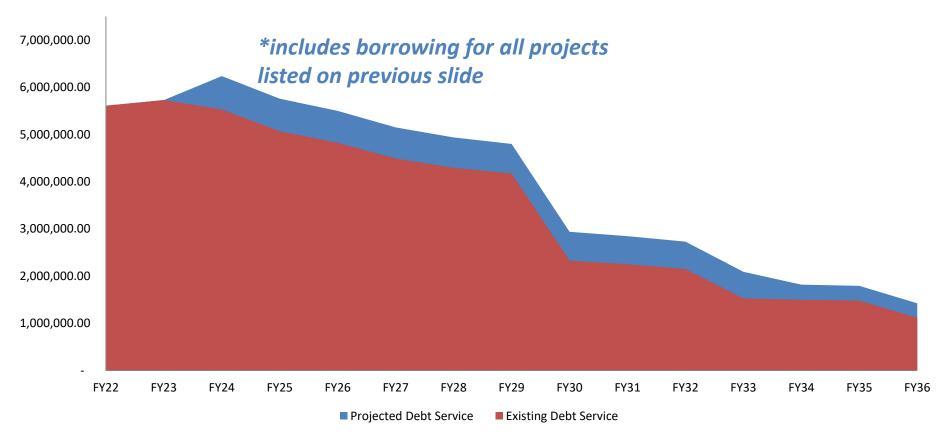






Existing & Projected Debt







Budget Summary

	FY2022 Budget	"Initial" FY2023	Change (\$)	Change (%)
General Government	\$442,938	\$454,835	\$11,897	2.7%
Finance Department	\$1,046,025	\$1,097,835	\$51,810	5.0%
CDMI	\$646,191	\$702,550	\$56,359	8.7%
Community Services	\$463,632	\$526,215	\$62,583	13.5%
Library	\$600,612	\$644,736	\$44,124	7.4%
Police	\$4,145,362	\$4,305,699	\$160,337	3.9%
Fire	\$3,802,712	\$3,878,577	\$75,865	2.0%
Public Works	\$7,496,160	\$7,733,042	\$236,882	3.2%
Transfers	\$124,938	\$125,000	\$62	0.1%
TOTAL MUNICIPAL	\$18,768,570	\$19,468,489	\$699,919	3.7%
Debt	\$4,397,568	\$4,451,052	\$53,484	1.2%
Town-Wide Expenses	\$9,484,727	\$9,752,640	\$267,913	2.8%
Overlay Reserve	\$400,000	\$400,000	\$0	0%
State & County Charges	\$767,850	\$834,391	\$66,541	8.7%
TOTAL FIXED COSTS	\$15,050,145	\$15,438,083	\$387,938	2.6%
Hanover Public Schools	\$31,521,915	\$32,771,915	\$1,250,000	4.0%
SS Vocational Technical HS	\$887,000	\$937,000	\$50,000	5.6%
TOTAL BUDGET	\$66,227,630	\$68,615,487	\$2,387,857	3.6%



Town of Hanover Budget FY2023 'Controls'

(Looking for Feedback from Elected Policy Makers)

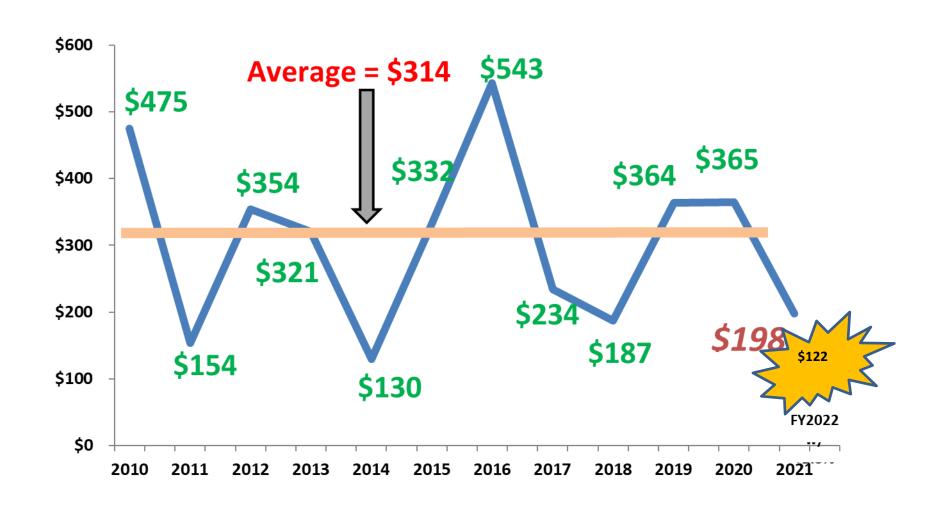
- Debt & Capital Purchases
- School Budget (COVID/Post-COVID Needs)
- Collective Bargaining Agreements
- Programs (including but not limited to...)
 - Library (add 0.5FTE)
 - Housing Coordinator
 - Veterans Services/Mental Health Services
 - Clerks (elections and assistant)
 - Planning
 - Potential Recreation Program merger with FACE
 - Fire Inspections/Code Enforcement
 - C&D
 - Gardner
 - Fuel Costs
 - Transition to ROCCC and Station Clerks
- Fees (including ARPA)



Andrew Blanchard

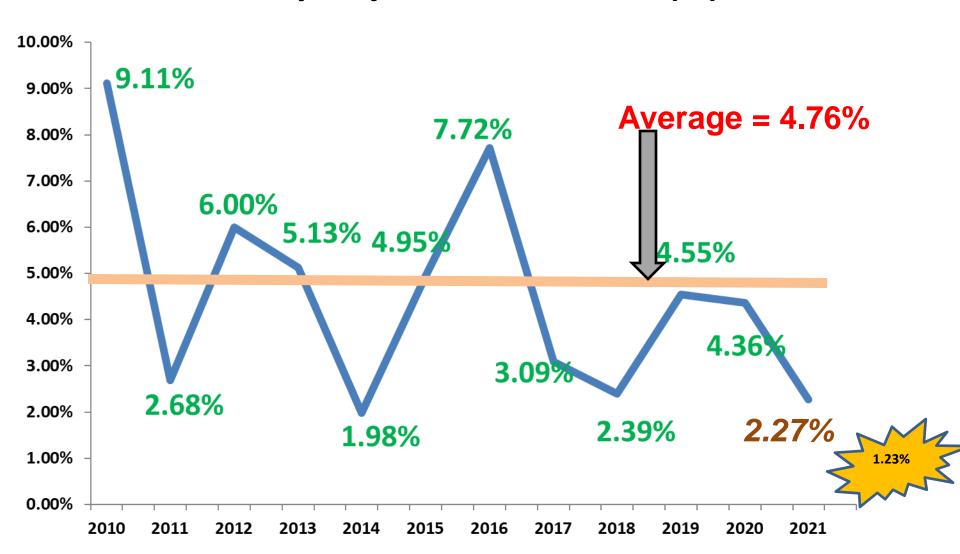


Historical & Projected Average Residential Property Tax Bill Increase (\$)





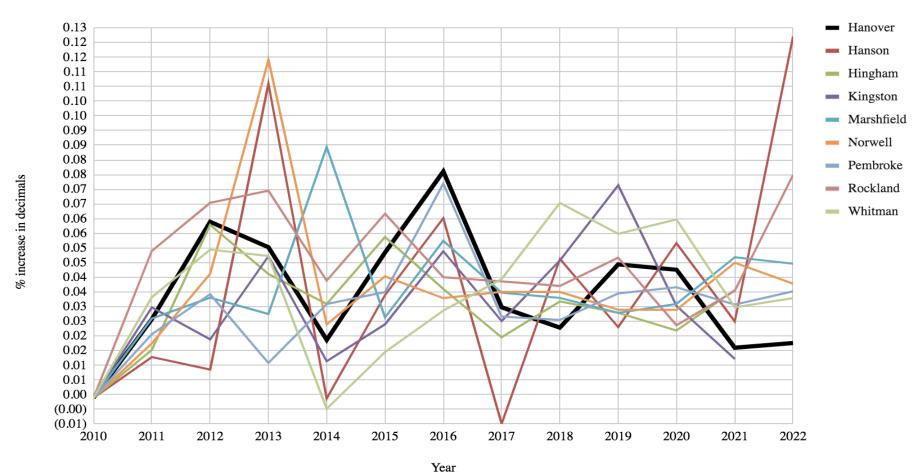
Historical & Projected Average Residential Property Tax Bill Increase (%)





Historical & Projected Average Residential Property Tax Bill Increase (%) Compared with Other Area Towns

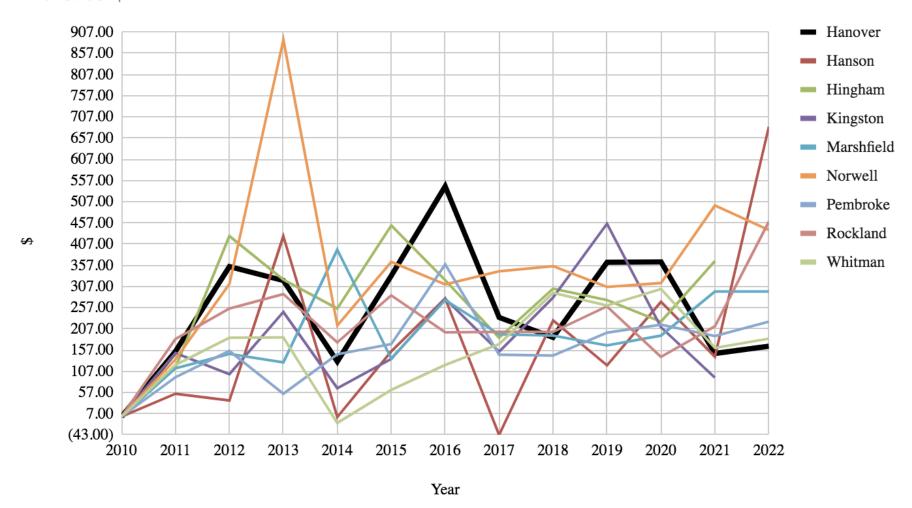
Increase %





Historical & Projected Average Residential Property Tax Bill Increase (\$) Compared with Other Area Towns

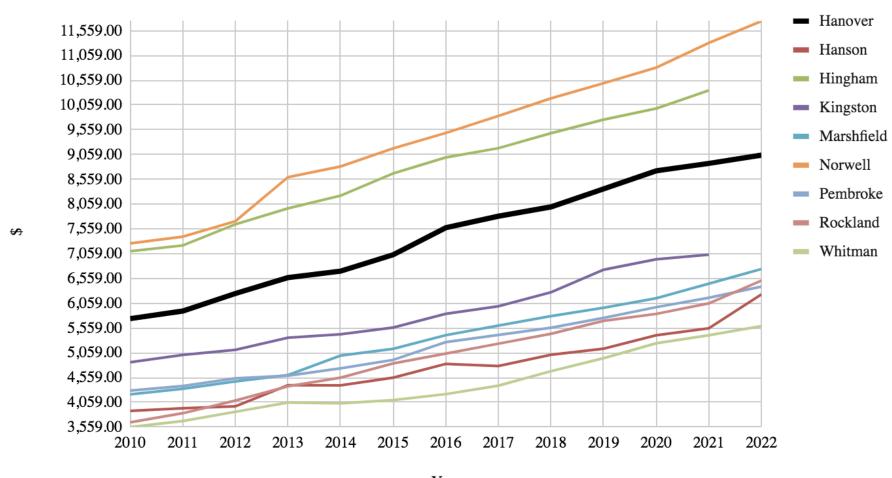
Increase \$





Historical & Projected Average Residential Property Tax Bills Compared with Other Area Towns

Average Bill





Fiscal Year 2023 Budget Initial Budget Presentation

